




ELSOKHNA ELSOKHNA

JEBAL el Sokhna, is a unique mountain top compound in Egypt, rises over than 125 meters above the sea level with an amazing sea views for all of the units. We make sure while working and thinking on the concept of the project to fulfill our clients' needs and to maintain the high standards of living by developing 300 thousand m2 "71 Acers " with 80 % of vast greenery and water facilities and 5 stars Hotel and Club house.





NATION **OF THE SUN**

Go where you can lighten up, smile more, laugh wholehearted, live happily and just celebrate life and the greatest pleasures that come along with it.

Make the choice of deriving happiness by experiencing new adventures that leave you soul with signatures every day in the main realms of living.



THE LOCATION

75 Min only from Cairo to enjoy your Vacation, located on kilo 127, Cairo – Sokhna road (Only 3km from Al Galala resort)

Stay one step ahead, have the ambitions to LIVE and enjoy life v, place yourself where the world of wonders and beauty is, you can get the access to 300m beach front with total area 15,000 m2 with an amazing retail area that include super market, restaurants, cafes, fine dining and more.





THE **MOUNTAIN VIEWS**

Jebal is located 3 KM away from Al Galala Resort and 125 meters above the sea level where you can enjoy your vacation from a newly different perspective.

Yet you are only 1 hour drive from Cairo.



There is no better destination to spend your vacation other than the sea.

At Jebal, the blue waves of the sea will take away all your stress and exhaustion.

100% of the resort units are sea view so you always have the opportunity to chill, either you are sunbathing at the beach or seating back staying at your vacation house.



THE **Jebal Life**

Taking the key of a wonderful gate that leads to a new beautiful world, with magnificent, mind-blowing and daring adventures found all in an exceptional aquatic environment awaiting behind Jebal el sokhna.



THE **BEACH**

A 300m beach front with total area of 15,000 sqm that is design to provide a unique experience to everyone including beach pool, gym, sports zone in addition to the youngsters activities








WATER **RECREATION**

At Jebal, we take in consideration every single preference. If you are a big fan of the Red Sea, then you will definitely enjoy Jebal's beach with its pure crystal water. And for swimming pool lovers, at Jebal we have more than 25 swimming pools located at a walking distance from every unit in the whole project.



WATER **RECREATION**

But if you are just seeking some fresh air, you are more than welcome to enjoy our floating deck in the middle of the sea facing the magnificent view of the mountains





ARCHITECTURE BRIEF

Art makes life better...

We know well that architecture is a mix of art and design, so every unit at Jebal is designed with a sense of art. Not just this, but there is always a room for coziness.

Your beach house at Jebal is created with modern architecture flexibility in internal areas to provide maximum sea view through large openings. Adding white and grey acrylic paints in every unit, for a calm atmosphere. And also wooden panel composites, to help induce weather conditions and add a natural touch to modern facades. All together offering you a real comfort zone.

Collaborating with a real expert, Mohamed Samy...


Mohamed samy, is an Egyptian pioneer in architecture and the CEO of Archi view a leading design house in the Egyptian real estate market with more than 20 years of experience in residential and touristic compounds.

He has been working for several projects all over Egypt, with more than 12 existing projects between 6 October, New Cairo, North Coast and The Red Sea as well.



THE **Clubhouse**

You deserve some quality time. Whether you are seeking spending some quality time alone or with your family, and friends, there is no better place than The Clubhouse. It's where you enjoy a 5 star treatment surrounded by the lush greenery.





THE **CLUBHOUSE**

At The Clubhouse we guarantee you will forget about all your hectic days and capture some memorable moments during your vacation.





THE STAND ALONE **VILLA**



THE STAND ALONE **VILLA**



Villa

Valley Level Floor

NO	Location	Dimensions
1	Staircase	3.70 x 2.58
2	Lobby	1.14 x 1.97
3	Reception, Dining & Kitchen	10.62 x 5.59
4	Terrace	5.79 x 7.60
5	Guest Toilet	2.40 x 1.97
6	Maids Room	2.39 x 2.00
7	Maid's Toilet	1.20 x 2.00

Total Built Up Area 307m



Villa

Ground Level Floor

0.0	01.0.20 01.100	•
NO	Location	Dimensions
1	Enterance Lobby	2.45 x 1.97
2	Staircase	3.83 x 2.58
3	Corridor	1.50 x 4.75
4	M. Bedroom 1	3.80 x 4.09
5	M. Bathroom 1	1.50 x 2.23
6	M. Lobby 1	1.50 x 2.26
7	M. Bedroom 2	3.80 x 3.54
8	M. Bathroom 2	2.58 x 1.60
9	M. Lobby 2	1.10 x 1.60
10	M. Bedroom 3	3.80 x 4.00
11	M. Bathroom 3	1.50 x 2.68
12	M. Lobby 3	1.50 x 1.20
13	Terrace	5.05×5.70
14	Drivers Room	2.39 x 2.00
15	Drivens Bathroom	1.20 x 2.00

Disclaimer : Floor plans layout and furniture plans are for indicative purposes only , minor changes are applicable as per construction



THE **TWIN HOUSE**



THE **TWIN HOUSE**

Twin House 02Ground Floor Plan

NO	Location	Dimensions
1	Living & Dining	9.56 x 5.44
2	Terrace	2.53 x 4.93
3	Lobby	1.22 x 1.50
4	Guest Toilet	1.70 x 1.50
5	Lobby	0.96 x 1.20
6	Maid>s Room	2.68 x 1.68
7	Maids Toilet	1.60 x 1.20
8	Storage Room	2.54 x 2.32

Total Built Up Area 171m





First Floor Plan

NO	Location	Dimensions
1	Lobby 1	1.95 x 2.32
2	Lobby 2	1.50 x 1.92
3	Corridor	2.88 x 1.10
4	Master Bedroom	3.42 x 3.89
5	Master Bathroom	1.50 x 2.40
6	Master Lobby	2.00 x 1.10
7	Bedroom 1	3.38 x 4.22
8	Bathroom	1.50 x 2.80
9	Bedroom 2	4.10 x 3.00
10	Terrace	1.40 x 3.00

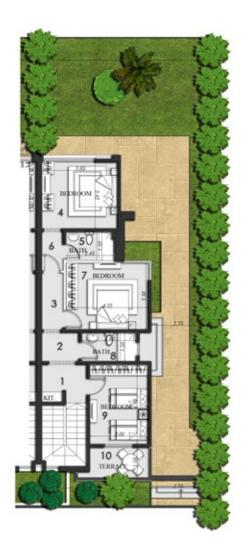
Twin House 01

Ground Floor Plan

NO	Location	Dimensions
1	Living & Dining	9.56 x 5.44
2	Terrace	2.13 x 4.14
3	Lobby	1.22 x 1.50
4	Guest Toilet	1.70 x 1.50
5	Lobby	0.96 x 1.20
6	Maid>s Room	3.28 x 1.68
7	Maids Toilet	2.20 x 1.20
8	Storage Room	2.54 x 2.32

Total Built Up Area 171m





First Floor Plan

NO	Location	Dimension
1	Lobby 1	1.95 x 2.32
2	Lobby 2	1.50 x 1.92
3	Corridor	2.88 x 1.10
4	Master Bedroom	3.42 x 3.89
5	Master Bathroom	1.50 x 2.40
6	Master Lobby	2.00 x 1.10
7	Bedroom 1	3.38 x 4.22
8	Bathroom	1.50 x 2.80
9	Bedroom 2	4.10 x 3.00
10	Terrace	1.58 x 3.00



THE **TOWN HOUSE**



THE Town House

Town House Corner 04 Ground Floor Plan

NO	Location	Dimensions
1	Living & Dining	8.15 x 5.22
2	Terrace	2.91 x 3.95
3	Lobby	1.40 x 1.27
4	Guest Toilet	1.61 x 1.51
5	Lobby	1.00 x 1.60
6	Maid>s Room	2.68 x 1.48
7	Maid>s Toilet	1.56 x 1.60
8	Storage Room	2.68 x 2.32

Total Built Up Area 167m





First Floor Plan

NO	Location	Dimensions
1	Lobby	1.21 x 2.32
2	Corridor	4.07 x 1.10
3	Master Bedroom	3.50 x 4.00
4	Master Bathroom	1.50 x 2.80
5	Master Lobby	2.67 x 1.10
6	Bedroom 1	3.50 x 3.88
7	Bathroom	1.50 x 2.60
8	Bedroom 2	4.00 x 3.20

Town House Corner 01

Ground Floor Plan

NO	Location	Dimensions
1	Living & Dining	8.15 x 5.22
2	Terrace	2.91 x 3.95
3	Lobby	1.40 x 1.27
4	Guest Toilet	1.61 x 1.51
5	Lobby	1.00 x 1.60
6	Maids Room	2.68 x 1.48
7	Maids Toilet	1.56 x 1.60
8	Storage Room	2.68 x 2.32

Total Built Up Area 167m





First Floor Plan

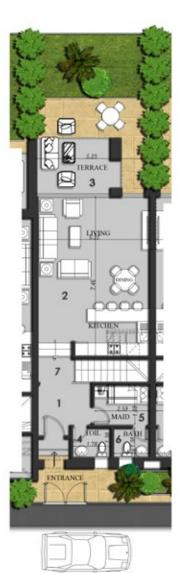
NO	Location	Dimensic
1	Lobby	1.21 x 2.3
2	Corridor	4.07 x 1.1
3	Master Bedroom	3.50 x 4.0
4	Master Bathroom	1.50 x 2.8
5	Master Lobby	2.67 x 1.1
6	Bedroom 1	3.50 x 3.8
7	Bathroom	1.50 x 2.6
8	Bedroom 2	4.00 x 3.2

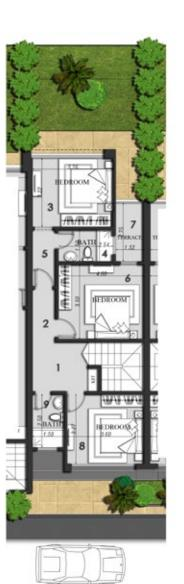
Town House Middle 03

Ground Floor Plan

NO	Location	Dimensions
1	Entrance Lobby	2.38 x 2.51
2	Living & Dining	7.46 x 5.22
3	Terrace	2.50 x 3.90
4	Guest Toilet	1.38 x 1.78
5	Maid>s Room	1.88 x 2.60
6	Maids Toilet	1.38 x 1.70
7	Stairs Lobby	1.21 x 1.60

Total Built Up Area 161m





First Floor Plan

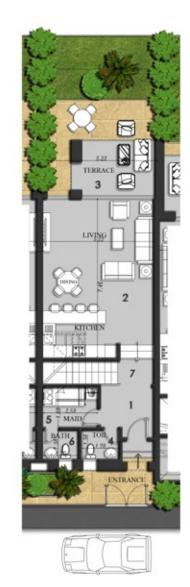
NO	Location	Dimensions
1	Lobby	2.32 x 2.62
2	Corridor	2.47 x 1.10
3	Master Bedroom	3.22 x 3.76
4	Master Bathroom	1.50 x 2.54
5	Master Lobby	2.65 x 1.10
6	Bedroom 1	3.50 x 4.00
7	Terrace	2.75×1.32
8	Bedroom 2	3.27 x 3.60
9	Bathroom	2.50 x 1.50

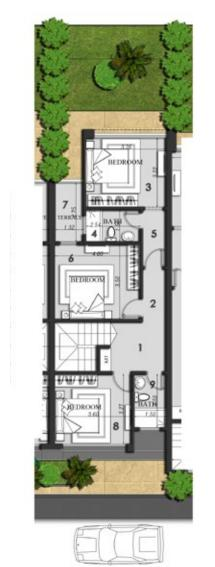
Town House Middle 02

Ground Floor Plan

NO	Location	Dimensions
1	Entrance Lobby	2.38 x 2.51
2	Living & Dining	7.46 x 5.22
3	Terrace	2.50 x 3.90
4	Guest Toilet	1.38 x 1.78
5	Maids Room	1.88 x 2.60
6	Maids Toilet	1.38 x 1.70
7	Stairs Lobby	1.21 x 1.60

Total Built Up Area 161m





First Floor Plan

NO	Location	Dimensior
1	Lobby	2.32 x 2.62
2	Corridor	2.47 x 1.10
3	Master Bedroom	3.22 x 3.76
4	Master Bathroom	1.50 x 2.54
5	Master Lobby	2.65 x 1.10
6	Bedroom 1	3.50 x 4.00
7	Terrace	2.75 x 1.32
8	Bedroom 2	3.27 x 3.60
9	Bathroom	2.50 x 1.50







THE **CHALET**

Valley Floor with Garden Unit B02

NO	Location	Dimensions
1	Entrance	1.10 x 1.68
2	Entrance Lobby	1.10 x 2.07
3	Reception	8.48 x 4.10
4	Terrace	2.65 x 7.63
5	Master Bedroom	3.30 x 3.50
6	Master Bathroom	1.50 x 2.25
7	Master Lobby	1.50 x 1.13
8	Lobby	2.40 x 1.50
9	Bedroom 1	3.90 x 3.50
10	Bedroom 2	4.00 x 3.50
11	Bathroom	2.50 x 2.40
Tot	al Built Up Area	138m
•		

Valley Floor with Garden Unit B01

NO	Location	Dimensions
1	Kitchen	2.38 x 3.50
2	Master Bedroom 1	3.75 x 3.50
3	Master Bathroom 1	2.50 x 1.50
4	Master Lobby 1	2.50 x 1.15
5	Master Bedroom 2	3.30 x 3.75
6	Master Bathroom 2	1.60 x 2.50
7	Reception	7.22 x 3.75
8	Terrace	2.77 x 7.37

Total Built Up Area 121m



Unit B02 Unit B01

Valley Floor with Garden Unit A01

NO	Location	Dimensions
1	Entrance	1.10 x 1.68
2	Entrance Lobby	1.10 x 2.07
3	Reception	8.48 x 4.10
4	Terrace	2.65 x 7.63
5	Master Bedroom	3.30×3.50
6	Master Bathroom	1.50 x 2.25
7	Master Lobby	1.50 x 1.13
8	Lobby	2.40 x 1.50
9	Bedroom 1	3.90×3.50
10	Bedroom 2	4.00 x 3.50
11	Bathroom	2.50 x 2.40

Total Built Up Area 138m

Valley Floor with Garden Unit A02

NO	Location	Dimension
1	Kitchen	2.38 x 3.50
2	Master Bedroom 1	3.75 x 3.50
3	Master Bathroom 1	2.50 x 1.50
4	Master Lobby 1	2.50 x 1.15
5	Master Bedroom 2	3.30 x 3.75
6	Master Bathroom 2	1.60 x 2.50
7	Reception	7.22 x 3.75
8	Terrace	2.77 x 7.37

Total Built Up Area 121m



Unit A02

Unit A01

Ground Floor

Unit B12

NO	Location	Dimensions
1	Entrance Lobby	1.20 x 1.50
2	Reception & Kitchen	8.96 x 4.10
3	Terrace	2.02 x 7.25
4	Master Bedroom	3.50 x 4.10
5	Master Bathroom	1.73 x 2.25
6	Master Lobby	1.73x 1.13
7	Bedroom 1	3.50×3.50
8	Bedroom 2	4.42 x 3.50
9	Bathroom	3.10 x 1.50
Total Built Up Area 135m		

Ground Floor

Unit B11

NO	Location	Dimensions
1	Entrance Lobby	1.20 x 1.75
2	Reception & Kitch-	7.61 x 3.75
2	en	
3	Terrace	2.25 x 4.18
4	Master Bedroom	3.75×3.50
5	Master Bathroom	2.50 x 1.50
6	Master Lobby	2.50 x 1.15
7	Bedroom	3.57 x 3.50
8	Bathroom	2.50 x 1.75

Total Built Up Area 104m



Unit B12

Unit B11

Ground Floor

Unit A11

NO	Location	Dimensions
1	Entrance Lobby	1.20 x 1.50
2	Reception & Kitchen	8.96 x 4.10
3	Terrace	2.02 x 7.25
4	Master Bedroom	3.50 x 4.10
5	Master Bathroom	1.73 x 2.25
6	Master Lobby	1.73x 1.13
7	Bedroom 1	3.50×3.50
8	Bedroom 2	4.42 x 3.50
9	Bathroom	3.10 x 1.50

Total Built Up Area 135m

Ground Floor

Unit A12

\cup	Location	Dimensions
	Entrance Lobby	1.20 x 1.75
2	Reception & Kitchen	7.61 x 3.75
3	Terrace	2.25 x 4.18
1	Master Bedroom	3.75×3.50
5	Master Bathroom	2.50 x 1.50
5	Master Lobby	2.50 x 1.15
7	Bedroom	3.57 x 3.50
3	Bathroom	2.50 x 1.75

Total Built Up Area 104m



Unit A12

Unit A11

First Floor level

Unit B22

NO	Location	Dimensions
1	Entrance Lobby	1.20×1.50
2	Reception	6.27 x 4.10
3	Terrace	2.20 X 7.98
4	Master Bedroom	4.35 x 3.50
5	Master Bathroom	1.80 X 2.25
6	Master Lobby	1.80 X 1.13
7	Bedroom	4.42 x 3.50
8	Bathroom	3.10 x 1.50

Total Built Up Area 115m

First Floor level Unit B21

NO	Location	Dimensions
1	Reception	5.60×3.50
2	Kitchen	1.95 x 3.14
3	Terrace	2.20 x 3.75
4	Master Bedroom	3.57 x 3.50
5	Master Bathroom	2.50 x 1.75
6	Master Lobby	1.20 x 1.75

Total Built Up Area 72m



First Floor level

Unit A21

NO	Location	Dimensions
1	Entrance Lobby	1.20 x 1.50
2	Reception	6.27 x 4.10
3	Terrace	2.20 X 7.98
4	Master Bedroom	4.35 x 3.50
5	Master Bathroom	1.80 X 2.25
6	Master Lobby	1.80 X 1.13
7	Bedroom	4.42 x 3.50
8	Bathroom	3.10 x 1.50

Total Built Up Area 115m

First Floor level

Unit A22

0	Location	Dimensions
1	Reception	5.60×3.50
2	Kitchen	1.95 x 3.14
3	Terrace	2.20 x 3.75
4	Master Bedroom	3.57 x 3.50
5	Master Bathroom	2.50 x 1.75
6	Master Lobby	1.20 x 1.75

Total Built Up Area 72m



Unit B22 Unit B21 Unit A22 Unit A21

Second Floor level

Unit B32

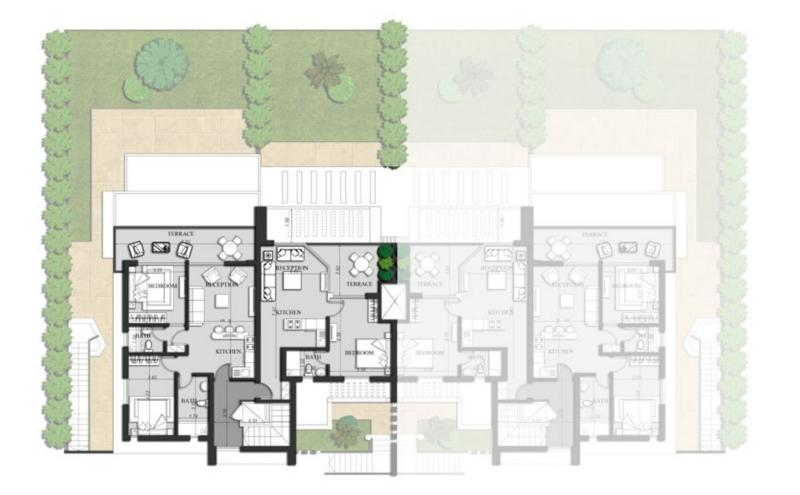
NO	Location	Dimensions
1	Reception & Kitchen	6.31 x 3.75
2	Terrace	1.78 x 7.84
3	Master Bedroom	3.27 x 3.25
4	Master Bathroom	1.50 x 2.03
5	Master Lobby	1.50 x 1.10
6	Bedroom	4.52 x 2.65
7	Bathroom	3.37 x 1.74

Total Built Up Area 97m

Second Floor level Unit B31

NO	Location	Dimensions
1	Entrance lobby	1.10 x 1.74
2	Corridor	1.82 x 1.20
3	Reception & Kitchen	5.72 x 3.75
4	Terrace	2.82 x4.00
5	Bedroom	4.38 x 3.50
6	Bathroom	1.50 x 2.30

Total Built Up Area 72m



Second Floor level

Unit A31

NO	Location	Dimensions
1	Reception & Kitchen	6.31 x 3.75
2	Terrace	1.78 x 7.84
3	Master Bedroom	3.27×3.25
4	Master Bathroom	1.50 x 2.03
5	Master Lobby	1.50 x 1.10
6	Bedroom	4.52 x 2.65
7	Bathroom	3.37 x 1.74

Total Built Up Area 97m

Second Floor level

Unit A32

0	Location	Dimensions
	Entrance lobby	1.10 x 1.74
2	Corridor	1.82 x 1.20
3	Reception & Kitchen	5.72 x 3.75
1	Terrace	2.82 x4.00
5	Bedroom	4.38 x 3.50
5	Bathroom	1.50 x 2.30

Total Built Up Area 72m



Unit B32 Unit B31 Unit A32 Unit A31



THE STAND ALONE VILLA **NIGHT SHOTS**



THE TOWN HOUSE **NIGHT SHOTS**



THE CHALET **NIGHT SHOTS**



PRE was established in 2017 by Pioneers Holding Group with a plan to be a leader in Egypt Real estate market, PRE-Developments seeks to offer the highest standard levels of performance in all its sectors. At PRE Developments, we believe in developing and constructing your dreams & turning it into reality.

Our Vision: is to maintain strong relationship with our clients and our main profit is our customer satisfaction and loyalty.

Our Mission: is to be one of the top ten developers in the Egyptian market and to penetrate the Middle East market in the upcomin 5 years.











